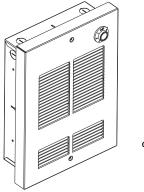


470 Beauty Spot Rd. E Bennettsville, SC 29512

# SUBMITTAL SHEET SED SERIES

# FAN-FORCED SMALL WALL HEATER





## **CAPACITIES**

750-2000W 120V or 240/208V 1Ø

Temperature Range: 45°-90° F Air Movement: 50 CFM

See Selection Chart for all Options

| JOB NAME:     |                           |  |      |               |   |     |              |             |               |   |               |  |
|---------------|---------------------------|--|------|---------------|---|-----|--------------|-------------|---------------|---|---------------|--|
| LOCATION:     |                           |  |      |               |   |     |              |             |               |   |               |  |
| ARCHITECT:    |                           |  |      |               |   |     |              |             |               |   |               |  |
| ENGINEER:     |                           |  |      |               |   |     |              |             |               |   |               |  |
| CONTRACTOR:   |                           |  |      |               |   |     |              |             |               |   |               |  |
| SUBMITTED BY: |                           |  |      |               |   |     | DATE:        | :           |               |   |               |  |
|               |                           |  |      | HE            |   |     | ATER         |             |               |   |               |  |
| TAG/ITEM      | TAG/ITEM QTY. CATALOG NUM |  | 1BER | KW            |   | LTS | Ø            | AMPS        | GRILLE FINISH | c | CEILING MOUNT |  |
|               |                           |  |      |               |   |     |              |             |               |   |               |  |
|               |                           |  |      |               |   |     |              |             |               |   |               |  |
|               |                           |  |      |               |   |     |              |             |               |   |               |  |
|               |                           |  |      |               |   |     |              |             |               |   |               |  |
|               |                           |  |      |               |   |     |              |             |               |   |               |  |
|               |                           |  |      |               |   |     |              |             |               |   |               |  |
|               |                           |  |      |               |   |     |              |             |               |   |               |  |
|               |                           |  |      |               |   |     |              |             |               |   |               |  |
|               |                           |  |      |               |   |     |              |             |               |   |               |  |
| TAG/ITEM QTY. |                           |  | CA   | ATALOG NUMBER |   |     |              | DESCRIPTION |               |   |               |  |
| ACCESSORIE    | s                         |  |      |               |   |     |              |             |               |   |               |  |
| AND           |                           |  |      |               |   |     |              |             |               |   |               |  |
| CONTROLS      |                           |  |      |               |   |     |              |             |               |   |               |  |
|               |                           |  |      |               |   |     |              |             |               |   |               |  |
|               |                           |  |      |               |   | _   |              |             |               |   |               |  |
| SUBMITTED BY: |                           |  | DATE |               | 4 | APF | APPROVED BY: |             |               |   | DATE          |  |
|               |                           |  |      |               |   |     |              |             |               |   |               |  |
|               |                           |  |      |               |   |     |              |             |               |   |               |  |
|               |                           |  |      |               |   |     |              |             |               |   |               |  |

## ARCHITECT'S AND ENGINEER'S SPECIFICATIONS\*

The heating equipment shall include an electric automatic fan forced heater suitable for small area heating, as manufactured by QMark, A Marley Engineered Products Brand, Bennettsville, SC. The heater shall be designed for wall mounting, recess or surface. Heaters shall be cETLus listed.

**HEATER ASSEMBLY:** The heater assembly which fits into the back box shall consist of a heavy gauge steel fan panel upon which is mounted all of the operational parts of the heater.

**HEATING ELEMENT**: The heating element shall be of high quality nickel chromium resistance wire. It shall provide quick, uniform heat. It shall operate in the black heat range.

**FAN AND MOTOR**: The fan shall be four bladed of VALOX 420 material. The fan motor shall be a shaded 2 pole motor, impedance protected, class "B" insulation with permanently lubricated bearing.

**THERMOSTAT**: The thermostat shall be of the bi-metallic, 2 poles, snap action type with enclosed contacts.

**THERMAL CUTOUT**: An automatic thermal cutout with a built in warning light shall be provided to shut off the heater in the event of overheating. A secondary back up "One Shot" thermal fuse shall also be provided.

**FRONT COVER**: The louvered front cover shall be of heavy gauge steel finished in White powder paint or it shall be of stainless steel finished material. A plug button will be provided to replace the thermostat knob and render the unit tamper resistant.

**BACKBOX**: The backbox shall be designed for duty as a recessed box in either masonry or frame installations and is also used with the surface mounting frame in surface mounting installations. The back box shall be heavy gauge galvanized steel and shall contain knockouts through which power leads are brought out.

THREE PIECE DESIGN: The heater shall be made up of a backbox, a heater assembly and a front panel for recessed installations. Surface mounting installations shall required the use of a surface mounting frame.

**SURFACE MOUNTING FRAME**: The surface mounting frame shall be of commercial grade steel, designed to mount around the backbox for a finished surface installation. Slot knockouts shall be provided for power supply conduit.

\*QMark reserves the right to change specifications without prior notice.

#### Models & Specifications:

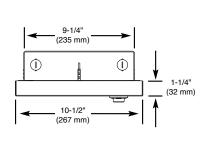
| ITEM INFORMATION |              |         |       |           |         |           |                  |          |
|------------------|--------------|---------|-------|-----------|---------|-----------|------------------|----------|
| CATALOG NO.      | UPC          | VOLTS   | PHASE | WATTAGE   | AMPS    | BTU/HR.   | CEILING<br>MOUNT | SHIP WT. |
| SED1012C*        | 685360081908 | 120     | 1     | 1000      | 8.3     | 3410      | Yes              | 12 lbs   |
| SED1512          | 685360081922 | 120     | 1     | 1500      | 12.5    | 5115      | No               | 12 lbs   |
| SED2024          | 685360081939 | 240/208 | 1     | 2000/1500 | 8.3/7.2 | 6820/5115 | No               | 12 lbs   |
| SED1012W         | 685360148885 | 120     | 1     | 1000      | 8.3     | 3410      | Yes              | 12 lbs   |
| SED1024C*        | 685360081915 | 240/208 | 1     | 1000/750  | 4.2/3.6 | 3410/2557 | Yes              | 12 lbs   |
| SED1024W         | 685360156989 | 240/208 | 1     | 1000/750  | 4.2/3.6 | 3410/2557 | Yes              | 12 lbs   |

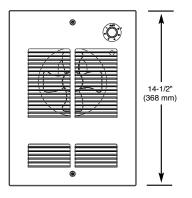
NOTE: Units available in built-in or wall-mounted thermostats. \*Stainless Steel models

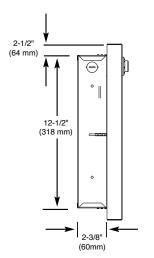
### Optional Accessories:

| CATALOG NO. UPC |              | DESCRIPTION                            | COLOR           | SHIP WT. |  |
|-----------------|--------------|--|-----------------|----------|--|
| SEDSM           | 685360010431 | White Surface Mounting Frame           | White           | 3 lbs    |  |
| SEDSMC          |              | <u> </u>                               | Stainless Steel |          |  |
|                 | 685360126173 | Stainless Steel Surface Mounting Frame |                 | 3 lbs    |  |
| SEDFCW          | 685360126166 | Front Cover                            | White           | 2 lbs    |  |
| SEDFCC          | 685360126159 | Front Cover                            | Stainless Steel | 2 lbs    |  |

## **Dimensions and Clearances:**







No matter the industry or application, Marley Engineered Products has a robust portfolio of innovative, reliable, high-performance comfort heating and ventilation solutions for all your heating needs.

For more information or assistance on your next project, contact Technical Services at 800-642-4328

Scan the QR code to access additional specs and features



| A 10 10 11 01 10 10 1 |  |  |  |
|-----------------------|--|--|--|
| Approvals:            |  |  |  |
|                       |  |  |  |