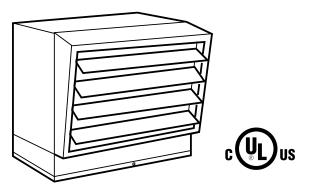
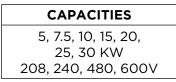


470 Beauty Spot Rd. E Bennettsville, SC 29512



SUBMITTAL SHEET IUH SERIES

INDUSTRIAL UNIT HEATER



See Selection Chart for all Options

JOB NAME:	
LOCATION:	
ARCHITECT:	
ENGINEER:	
CONTRACTOR:	
SUBMITTED BY:	DATE:

			HEATER			CONTROL CKT.		AIR F	LOW			
TAG/ITEM	QTY.	CATALOG NUMBER	кw	VOLTS	ø	AMPS	MOTOR	MOTOR VOLTS	CFM	F° RISE	THROW	BUILT-IN CNTRL.

	TAG/ITEM	QTY.	CATALOG NUMBER	DESCRIPTION
ACCESSORIES				
AND				
CONTROLS				

SUBMITTED BY:	DATE

APPROVED BY:	DATE

ARCHITECT'S AND ENGINEER'S SPECIFICATIONS*

Furnish and install where indicated on plans, electric unit heaters suitable for small and large areas and UL and CUL listed for wall or ceiling mounting.

The cabinet shall be made of 22 gauge steel, welded, and phosphate coated to resist corrosion. Side, front, and back panels shall be removable without dismounting the heater by removing four screws from inside the control compartment, thus permitting full access to the elements and fan motor areas. Individual adjustable louvers with 30 degree downward stops shall be furnished to provide desired control of discharge air. The control compartment shall be located at the bottom of the cabinet and provided with a swing down hinged cover to permit full access for cleaning and servicing without dismounting the heater. All heater and control wiring shall terminate inside the control compartment. The heater shall be provided with combination wall/ceiling bracket for 5.0 KW and 7.5 KW units and shall have capability of full horizontal and vertical positions. The cabinet shall be finished in a beige polyester powder paint.

The heating elements shall be of the non-glowing design consisting of 80/20 nickel-chromium resistance wire, embedded in magnesium oxide and enclosed in a metal sheath to which metal plated fins are copper brazed. The elements shall be painted with aluminized paint for corrosion resistance and cover the entire discharge area for uniform heating. The heating elements shall be warrantied for five years.

The fan motor shall be totally enclosed, permanently lubricated, impedance protected, and of unit bearing design suitable for horizontal or vertical operation with high starting and running torques. (5.0 & 7.5 KW units) The fan motor shall be totally enclosed, permanently lubricated, thermal protected, and of double bearing design with high starting and running torques. (10–30 KW units) The fan blade shall be aluminum and directly connected to the fan motor, designed specifically for unit heater application.

The fan control shall be of the bimetallic snap-action type and shall activate fan motor after heating elements reach operating temperature and continue to operate the fan motor after thermostat is satisfied and until the heating elements cool.

A thermal cutout shall be built into the system to automatically shut off the heater in the event of overheating and reactivate when temperature returns to normal.

The heater shall be provided with a factory installed, heavy duty, 3-pole contactor providing quiet, efficient operation, making external contacts and additional wiring unnecessary.

Heaters shall be IUH Series as manufactured by QMark," a division of Marley Engineered Products," Bennettsville, SC.

*QMark reserves the right to change specifications without prior notice.

Models & Specifications:

ITEM INF	ORMATION			Ξ				
CATALOG NO.	UPC	ĸw	BTU/ HR.	VOLTAGE	PHASE	MAX AMPERAGE 3 PHASE	CFM	WEIGHT
IUH520	685360041964	5**	17	208	1-3	12.5	270	26 lbs
IUH548	685360042022	5**	17	480	1-3	6	270	31 lbs
IUH724	685360042091	7.5**	25.6	240	1-3	18.1	270	27 lbs
IUH748	685360042121	7.5**	25.6	480	1-3	9	270	31 lbs
IUH1020	685360041759	10	34.1	208	1-3	27.8	500	72 lbs
IUH1024	685360041766	10	34.1	240	1-3	25.7	500	62 lbs
IUH1048	685360041803	10	34.1	480	1-3	12.8	500	72 lbs
IUH1524	685360041841	15	51.2	240	1-3	37.7	750	68 lbs
IUH1548	685360041872	15	51.2	480	1-3	18.8	750	78 lbs
IUH2048	685360041902	20	68.2	480	1-3	24.8	1000	78 lbs
IUH3048	685360041940	30	102.2	480	3	36.9	1800	142 lbs
IUH524	685360041971	5**	17	240	1-3	13.8	270	26 lbs
IUH2548	685360041926	25	85.2	480	3	31.1	1300	136 lbs
IUH560	685360042046	5**	17	600	3	4.8	270	31 lbs
IUH760	685360042145	7.5**	25.6	600	3	7.2	270	31 lbs
IUH1060	685360041827	10	34.1	600	3	9.6	500	72 lbs
IUH1560	685360041889	15	51.2	600	3	14.5	750	80 lbs
IUH2060	685360041919	20	68.2	600	3	19.3	1000	80 lbs
IUH2560	685360041933	25	85.2	600	3	24	1300	142 lbs
IUH3060	685360041957	30	102.2	600	3	28.9	1800	142 lbs

**5 kW and 7.5 kW can be used in horizontal or vertical position. Heaters come equipped with ceiling mounting bracket for horizontal or vertical flow mounting or any position between.

Optional Accessories:

CATALOG NO.	UPC	DESCRIPTION	SHIP WT.
CWB1A	685360018201	Combination wall/ceiling bracket for 5KW thru 15KW units	4 lbs
CWB2A	685360152400	Same as above but for 20KW thru 50KW units	14 lbs
UHTA1	685360152431	Single-Pole Thermostat kit 60-120°F temp. range for field installation in all units	1 lbs
IUHDS30*	685360019956	3-pole power disconnect switch kit for field installation on all horizontal unit heaters rated 24 amps or less.	1 lbs
IUHDS63*	685360019963	3-pole power disconnect switch kit for field installation on all horizontal unit heaters 10KW and above rated 24 to 50 amps.	1 lbs
IUHSW	685360036724	Summer-Winter Fan Switch Kit. Field installed. Provides summer fan operation.	1 lbs

No matter the industry or application, Marley Engineered Products has a robust portfolio of innovative, reliable, high-performance comfort heating and ventilation solutions for all your heating needs.

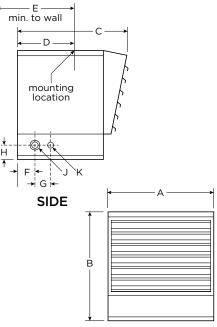
For more information or assistance on your next project, contact Technical Services at 800-642-4328

Dimensions and Clearances:

KW Size	A	В	С	D	E	F
5-7.5	14″	12 ½″	12 ¾"	5 ½″	13″	1 ¾″
10-20	18″	18″	17 ½″	9 15/32"	*	2″
25-30	26″	24″	23 1⁄8″	9 15/32"	20″	2″

KW Size	G	н	1	J
5-7.5	1 3⁄8″	1 ½″	(2) 1/2", 3/4"	1⁄2″
10-20	2 ½″	2 ¼″	(2) ¾", 1"	(3) 1", 11/4", 1 1/2"
25-30	2 ¾″	2 ¼″	(2) 1", 1 ½"	(3) 1", 1 ½", 2"

*13 in. for 10-15 kW units; 16 in. for 20 kW unit. 5 kW and 7.5 kW can be used in horizontal or vertical position. Heaters come equipped with ceiling mounting bracket for horizontal or vertical flow mounting or any position between.



FRONT

Scan the QR code to access additional specs and features

