UNIT HEATERS

CUS900 SERIES

Stock Cabinet Unit Heater





Technical Specifications:

Temp Range: 55°-85°F

CFM: 200-500

Ideal Spaces:

School Hallways

Churches

Transportation Terminals

Lobbies

Stairwells

Entrance Ways

Vestibule

Mechanical Rooms



White

Contemporary Aesthetics

- Contemporary design to match modern and future architect specifications
- > Standard stamped grille with optional ducted grilles

Easy Install and Maintenance

- One-person maintenance on ceiling applications with hinged front panel
- Front cover interlock de-energizes unit when front cover is removed for added safety
- Disposable air filter mounted in inlet air stream; optional permanent and washable aluminum filters available

Robust Design

- Cabinet constructed of heavy 16-gauge cold-rolled steel to provide strength and finished with a polyester powder coating for corrosion resistance
- Motors are mounted with automatic thermal overload protection; motor fuse protection is provided on all heaters to meet safety requirements
- Comes standard with two thermal safety cutouts to automatically shut off and protect the heater in the event of overheating. Reactivates the heater when operating temperature returns to normal







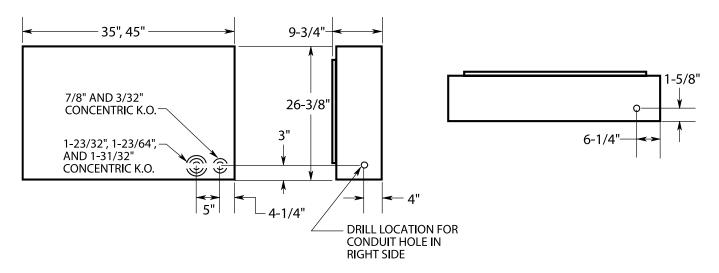


Stock Cabinet Unit Heaters: Models & Specifications:

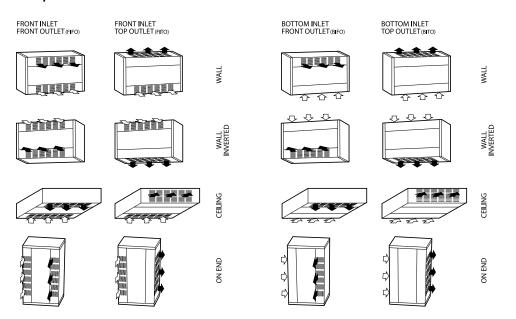
Coi	Convertible Models								
ITEM INFORMATION							DIMENSIONAL DATA		
	CATALOG NO.	UPC	CFI HI	M LO	VOLTS/PH.	AMPS	WATTAGE (KW)	DIM	SHIP WT.
•	CUS93505203FFW	685360174051	250	200	208V/3Ø	14	5	35" W 26 %" H 9 %" D	120 lbs
•	CUS93505203FFWD	685360174068	250	200	208V/3Ø	14	5		120 lbs
•	CUS93505243FFW	685360174075	250	200	240V/3Ø	12	5		120 lbs
•	CUS93505243FFWD	685360174082	250	200	240V/3Ø	12	5		120 lbs
•	CUS93505483FFW	685360174099	250	200	480V/3Ø	6	5		120 lbs
•	CUS93505483FFWD	685360174105	250	200	480V/3Ø	6	5		120 lbs
•	CUS94510203FFW	685360174112	500	400	208V/3Ø	34	10	45" W 26 %" H 9 %" D	120 lbs
•	CUS94510203FFWD	685360174129	500	400	208V/3Ø	34	10		120 lbs
•	CUS94510243FFW	685360174136	500	400	240V/3Ø	15	10		120 lbs
•	CUS94510243FFWD	685360174143	500	400	240V/3Ø	15	10		120 lbs
•	CUS94510483FFW	685360174150	500	400	480V/3Ø	12	10		120 lbs
•	CUS94510483FFWD	685360174167	500	400	480V/3Ø	12	10		120 lbs

SKU Legend: • = Popular Products; • = Extended Offering (Contact your local Marley Sales Representative for typically associated lead times)

Dimensions and Clearances:



Multiple Air Flow Combinations

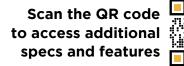




^{*}Factory supplied 208V or 240V, 3PH field convertible to 1PH, 480V 3 PH convertible to 277V 1 PH, 600V 3 PH convertible to 347V 1 PH. **Amps shown are 3 PH, High heat operation. Field Convertible to 1PH.

CUS900 SERIES

Stock Cabinet Unit Heater





Optional Accessories:

CATALOG NO.	DESCRIPTION	COMPATIBLE WITH	FUNCTION	SHIP WT.
CU935RTK	Cailing on Wall Bassas Tring Vit	CU935	Duravidas a mark finish to some wassened on full wassened annihing	3 lbs
CU945RTK	Ceiling or Wall Recess Trim Kit	CU945	Provides a neat finish to semi-recessed or full recessed application.	4 lbs
CU935BK	Floor/Too Cross Boss Wit	CU935	16 gauge, muted black base is recessed from the heater front and sides	9 lbs
CU945BK	Floor/Toe-Space Base Kit	CU945	to provide an attractive and practical floor mounting application.	10 lbs
CU935WF	Dayman ant Daysahla Mashala Filtar	CU935	Replaces standard filter Washable filter can be cleaned and replaced.	4 lbs
CU945WF	Permanent, Reusable Washable Filter	CU945	Replaces standard filter washable filter can be cleaned and replaced.	6 lbs

Standard Accessories - FFW Models:

ACCESSORY	DESCRIPTION	
Built-In Thermostat Built-in single stage thermostat with adjustable knob to have heater run until demand is satisfied.		
Manual Reset Manual Reset over temperature cutout wired into control circuit. Supplied in addition to auto-reset cutout.		
Dead Front Disconnect Switch	A three pole non-fused disconnect switch disconnects power to the heater. Design prevents entry into the control compartment until disconnect switch is turned to the OFF position.	
Fan/Heat High/Low Switch	Allows user to select whether the heater will run in low mode (2/3 output) or high (full output).	
ON/OFF Switch	Allows the user to turn off the unit so it will not run during warm months or when not needed.	

Standard Accessories - FFWD Models:

ACCESSORY	DESCRIPTION	
SmartSeries* Plus Built-in two stage thermostat runs 2/3 elements on stage 1 and full heat for stage 2. Fan cycles on high speed only. Comes wi compatibility, scheduling, cooling mode (Fan-Only), and keypad lock.		
Manual Reset	Manual Reset over temperature cutout wired into control circuit. Supplied in addition to auto-reset cutout.	
Dead Front Disconnect Switch	A three pole non-fused disconnect switch disconnects power to the heater. Design prevents entry into the control compartment until disconnect switch is turned to the OFF position.	